
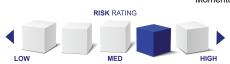
Interactive Global Moderately Aggressive USD

Model Portfolio Factsheet As of 2025/06/30







Risk Profile

This portfolio is suitable for investors who seek long-term capital growth. These investors have an investment time horizon of more than five years and are comfortable with medium to high levels of market volatility and the potential of capital loss over the short to medium term. This portfolio has a high allocation to growth assets and should therefore be seen as a moderately high-risk strategy.

Investment Objective

The model portfolio is suitable for an investor with discretionary funds. The investment objective is to provide a high level of capital growth over the long term by having exposure to a diverse range of global equites over a full market cycle. Investors in this portfolio are prepared to tolerate high fluctuations in the value of their investment over the short and medium term. The portfolio maintains a moderately high allocation towards equities (minimum of 60%). Investors in this portfolio have an investment horizon of 5 years or longer.

Manager Strategy

The portfolio is managed according to a long-term strategic asset allocation policy and blends active and passive strategies to increase diversification. Strategic asset allocations are rebalanced quarterly. The portfolio allocates funds with multiple strategies (quality, conviction, and market-weighted index funds). Underlying funds have a diverse range of correlations with the aim of improving risk-adjusted returns over a long-term horizon.

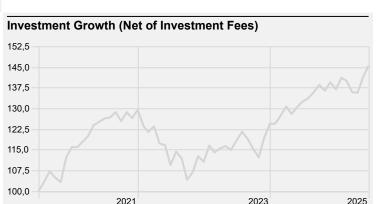
Annual Investment Management Fees - (Incl VAT)

Annual Report Net Expense Ratio	0,63
Discretionary Management Fee	0,35

Charges relating to the underlying portfolios are included in the TER and TIC, and these are payable within the underlying portfolios 'NAV 'Underlying Funds TER: The weighted-average of the Total Expense Ratios (TER) of the underlying portfolios Each funds' TER represents the fund's charges, levies and fees A higher funds' TER rest does not necessarily imply a poor return, nor does a low TER imply a good return. The current TER should not be regarded as an indication of future TERs. Underlying Funds TIC: The weighted average of the Total Investment Charge of the underlying portfolios. TIC represents the fund's TER plus brokerage, securities transfer taxes and STRATE levies.

Performance (Net of Investment Fees)

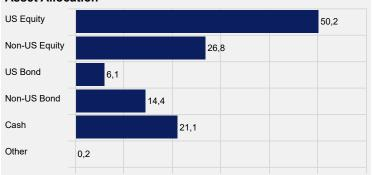
	YTD	1 Year	3 Years	5 Years	Since Inception
Interactive Global Moderately Aggressive USD	8,15	11,22	11,95	9,99	7,58
EAA Fund USD Aggressive Allocation	6,11	9,71	9,94	7,74	4,88



★Interactive Global Moderately Aggressive USD EAA Fund USD Aggressive Allocation

Investment growth is net of total investment costs (TIC), but gross of LISP Fee and Advice Fee. The Solution launch date is 3rd May 2022, and any performance prior to this is modelled using actual historical returns of the underlying portfolios as at inception and rebalanced quaterly for illustration purposes. For more information back-testing methodology, please contact info@interactiveportfolios.co.za

Asset Allocation



Portfolio Holdings



Monthly Returns (Net of Investment Fees)													
	Jan	Feb	Mar	Apr	May	Jun	Jul	Aug	Sep	Oct	Nov	Dec	Year
2025	3,40	-0,65	-2,98	0,81	4,88	2,63							8,33
2024	0,56	2,03	2,97	-2,05	2,11	0,96	1,29	2,23	1,58	-1,84	2,21	-2,53	9,72
2023	5,39	-1,37	1,47	1,92	-1,99	4,16	3,23	-1,69	-3,20	-3,07	7,19	4,72	17,31
2022	-4,34	-1,89	2,26	-4,95	-1,34	-7,62	5,01	-2,44	-8,76	3,05	5,55	-0,87	-16,20
2021	-0,12	2,51	2,39	4,26	1,71	0,94	1,12	1,53	-3,35	2,81	-1,52	3,29	16,43
2020	-0,11	-7,38	-11,36	8,65	3,19	1,79	3,91	4,58	-3,02	-1,64	10,60	3,37	10,90

	Risk Statistics (5 Years)					
r		Portfolio	Benchmark			
2	Std Dev	12,12	10,64			
)	Max Drawdown	-22,28	-19,95			
3	Sharpe Ratio	0,60	0,48			

Disclaimer

Interactive Portfolios (Pty) Ltd is a licensed financial services provider (FSP Licence No. 44371) regulated under the Financial Advisory and Intermediary Services Act, 2002 ("FAIS"). The information contained in this document has been compiled in good faith from sources believed to be reliable. However, no warranty, express or implied, is provided as to the accuracy, completeness, or correctness of such information. Performance figures representent (after-fee) returns of the underlying funds but are quoted gross of wrap fund fees. Past performance is not necessarily indicated or furnition in the expension of the underlying funds but are quoted gross of wrap fund fees. Past performance is not necessarily indicated or fundamental provided between the provided as to the accuracy, completeness, or of centure is provided for general information purposes only and open and supplicative of investments and any income derived from them can decrease, and returns are not guaranteed. The information is provided for general information is provided as to find any cause the variation. Find the provided is a provided as to the accuracy and a find the provided in the provided in the provided provided in the provided is a provided as a contract of the provided in the provided prov

Interactive Global Moderately Aggressive USD

Model Portfolio Factsheet As of 2025/06/30



Underlying Fund Manager Holdings

Portfolio Date: 2025/06/30

	Sector	Portfolio Weighting %
Microsoft Corp	Technology	3,19
Meta Platforms Inc Class A	Communication Services	2,35
NVIDIA Corp	Technology	1,71
iShares \$ Floating Rate Bd ETF USD Acc	_	1,42
Apple Inc	Technology	1,42
South Africa (Republic of) 5.875%	_	1,41
Visa Inc Class A	Financial Services	1,16
Novo Nordisk AS Class B	Healthcare	1,16
Alphabet Inc Class A	Communication Services	1,15
Stryker Corp	Healthcare	1,12
Amazon.com Inc	Consumer Cyclical	1,12
Amundi Fltng Rt USD Corp ESG - DR USD(C)	_	1,11
L'Oreal SA	Consumer Defensive	0,89
Philip Morris International Inc	Consumer Defensive	0,86
Automatic Data Processing Inc	Technology	0,85

Underlying Managers Approach

Investment Strategy &

Investment Strategy &

Role Within Portfolio

Role Within Portfolio

*Dodge & Cox Global Stock

- A value-oriented investment approach aimed at capital appreciation.
- Aims for long-term growth by investing in a diversified portfolio of undervalued global stocks.
- Focuses on companies with strong fundamentals and attractive valuations to deliver superior long-term returns while effectively managing risk.

*Fundsmith Equity

- Quality stock selection
- Provides long-term growth through investment in companies with wide economic moats, low leverage, high growth, reinvestment of cashflow, resilient to change, technological advancements, as well as buying companies at attractive valuations.
- Aims to outperform the MSCI World Index.
- Follows a buy-and-hold strategy to ensure low portfolio turnover and minimize costs.

*iShares World Equity Index

- Provides diversified exposure to global equities by tracking the performance of a broadbased world equity index (MSCI World Index).
- Enhances the equity building block with a cost-effective, passive investment approach.
- Invests in a wide range of large and mid-cap stocks across developed markets.
- Seeks to deliver long-term capital growth through broad market exposure with low costs

*Jupiter Merian World Equity

- High-conviction investments across diverse sectors and regions.
- Seeks long-term capital growth by investing in a globally diversified portfolio (targets companies with strong growth potential and sustainable competitive advantages).
- Utilizes an active management approach to identify and invest in high-quality companies.
 The fund aims to deliver a
- The fund aims to deliver a return, net of fees, greater than that of the MSCI World Index with net dividends re-invested over rolling 3 year periods.

*Sarasin Gbl Real Estate Equity

- Provides diversified exposure to global real estate equities with a
- strong emphasis on sustainability.
 Enhances the overall portfolio by adding a real estate component that offers potential for both income and capital appreciation.
- Complements other asset classes & funds by providing unique investments in sustainable real estate sectors.
- Aims to achieve long-term capital growth and sustainable income.
- Invests in a global portfolio of real estate companies with strong environmental, social, and governance (ESG) practices.

*Ninety One Global MA Income

- Offers a balanced approach by combining global fixed income and equities.
- Enhances the fixed income building block with diversified, multi-asset exposure aimed at income generation and capital growth.
- Seeks to provide long-term income and capital growth.
- income and capital growth.

 Invests in a mix of global bonds, equities, and other asset classes to balance risk and return.
- Focuses on high-quality fixedincome assets with the potential for sustainable income.

*Prescient Global Income

- Serves as a key component for income generation within a model portfolio.
- Provides stability and regular income through a diversified portfolio of fixed-income securities.
- Aims to deliver a high level of income while preserving capital.
- Invests in a global portfolio of high-quality bonds and other fixed-income instruments.
- Focuses on maintaining liquidity and managing risk to ensure a steady income flow.

*Coronation Global Income

- Provides diversified exposure to global fixed-income securities.
- Enhances the fixed income building block by actively managing a mix of bonds and other fixed-income instruments across different regions and sectors.
- Aims to achieve long-term income and capital growth through a diversified global portfolio.

Disclaimer

Interactive Portfolios (PP) LLO is a licensed financial services provider (FSP Lecene No. 4437) regulated under the Financial Advisory and Intermedials Services Ad. 2002 (FAIS). The information contained in this document has been compiled in good faith from sources believed to be reliable. However, to warrying express or implied, a provided as to the accuracy, completeness, or correctiones of such informations. Feel reformance, Equitation is next and any incident of future performance, Placutation is next and any incident of future performance, Placutation is next and any incident of future performance, Placutation is next and adviser before making any investment decision, interactive Portfolios (Py) LLf. in six decident, and adviser before making any investment decision, interactive Portfolios (Py) LLf. in six decident, and adviser before making any investment decision, interactive Portfolios (Py) LLf. in six decident, and adviser before making any investment decision, interactive Portfolios (Py) LLf. in six decident is now untriversal in model portfolios. These future are only interactive Portfolios (Py) LLf. in six decident is now untriversal in model portfolios. These future are only interactive Portfolios (Py) LLf. in six decident is now untriversal in model portfolios. These future are only interactive Portfolios (Py) LLf. in six decident is now untriversal in model portfolios. These future are only interactive Portfolios (Py) LLf. in six decident is now untriversal in model portfolios. These future are only interactive Portfolios (Py) LLf. in six decident is now untriversal in model portfolios (Py) LLf. in six decident is now untriversal in model portfolios. In model portfolios is now untriversal in model portfolios (Py) LLf. in six decident is now untriversal in model portfolios (Py) LLf. in six decident in model portfolio (Py